

Activation Analysis for the LIBRA Light Ion Beam Fusion Conceptual Design

Mohamed E. Sawan

October 1989

UWFDM-804

Presented at the 13th Symposium on Fusion Engineering, 2–6 October 1989, Knoxville TN; IEEE Cat. No. 89CH2820-9, Vol. 2, 1393.

FUSION TECHNOLOGY INSTITUTE UNIVERSITY OF WISCONSIN MADISON WISCONSIN

DISCLAIMER

This report was prepared as an account of work sponsored by an agency of the United States Government. Neither the United States Government, nor any agency thereof, nor any of their employees, makes any warranty, express or implied, or assumes any legal liability or responsibility for the accuracy, completeness, or usefulness of any information, apparatus, product, or process disclosed, or represents that its use would not infringe privately owned rights. Reference herein to any specific commercial product, process, or service by trade name, trademark, manufacturer, or otherwise, does not necessarily constitute or imply its endorsement, recommendation, or favoring by the United States Government or any agency thereof. The views and opinions of authors expressed herein do not necessarily state or reflect those of the United States Government or any agency thereof.

Activation Analysis for the LIBRA Light Ion Beam Fusion Conceptual Design

Mohamed E. Sawan

Fusion Technology Institute University of Wisconsin 1500 Engineering Drive Madison, WI 53706

http://fti.neep.wisc.edu

October 1989

UWFDM-804

Presented at the 13th Symposium on Fusion Engineering, 2–6 October 1989, Knoxville TN; IEEE Cat. No. 89CH2820-9, Vol. 2, 1393.

ACTIVATION ANALYSIS FOR THE LIBRA LIGHT ION BEAM FUSION CONCEPTUAL DESIGN

Mohamed E. Sawan Fusion Technology Institute and Fusion Power Associates University of Wisconsin 1500 Johnson Drive Madison, WI 53706-1687

Abstract

Activation calculations have been performed for the LIBRA reactor. Replacing HT-9 by low activation modified HT-9 increases the activity by a factor of 2.5 at shutdown while the long term activity drops by a factor of 25. The reflector is classified as Class C low level waste when modified HT-9 is used. Using HT-9 will require deep geological burial for the LIBRA radwaste. The activity produced in the Li₁₇Pb₈₃ coolant has been determined. ²¹⁰Po is the major contributor to the coolant BHP between a week and a year after shutdown. During this period the ²¹⁰Po BHP values change from 7 x 10⁵ to 1.2 x 10⁵ km³ of air.

Introduction

LIBRA is a commercial inertial confinement fusion reactor conceptual design driven by light ions. The reactor produces 1160 MW of thermal power and 330 MW of net electric power. The fusion targets are imploded by 4 MJ shaped pulses of 30 MeV Li ions at a rate of 3 Hz. The target gain is 80, leading to a yield of 320 MJ. The blanket is an array of porous flexible silicon carbide tubes with $Li_{17}Pb_{83}$ flowing downward through them. These tubes (INPORT units) shield the target chamber wall from both neutron damage and the shock overpressure of the target explosion [1]. The blanket region is 1.35 m thick consisting of 32.67% Li₁₇Pb₈₃ and 0.67% SiC and backed by a 0.5 m thick steel reflector which has 10% $\rm Li_{17}Pb_{83}$ coolant. The options of using the ferritic steel alloy HT-9 or a modified low activation HT-9 alloy have been considered. A cross section of the LIBRA chamber is given in Fig. 1. In this paper, the results of the activation analysis performed for the LIBRA chamber will be presented.

Calculational Procedure

Neutron transport calculations have been performed for the LIBRA chamber using ONEDANT [2] and ENDF/B-V cross section data. The problem has been modeled in spherical geometry with materials and dimensions consistent with a cut through the midplane of the reactor. A point source was used at the center of the 3 m radius chamber. The LIBRA target neutron spectrum was used to represent the source spectrum. The source strength was normalized to the DT target yield of 320 MJ and the 3 Hz repetition rate.

A 2.6 m thick concrete shield which yields a dose rate of 1.4 mrem/hr during operation, is used in the activation calculations. The shield consists of 70% concrete, 20% carbon steel, and 10% He coolant. While the

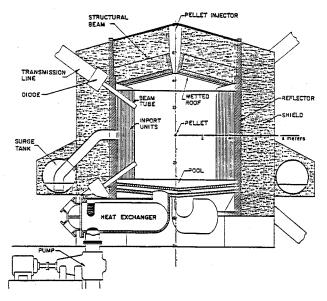


Fig. 1. Cross Section of Target Chamber.

initial LIBRA chamber design uses the ferritic steel alloy HT-9 as chamber structural material, activation calculations have been performed also for a modified HT-9 alloy which would have lower long term activity [3].

The neutron flux obtained from the neutron transport calculations has been used in the activation calculations. The radioactivity code DKR-ICF [4] has been used with the ACTL [5] neutron transmutation data library. The DKR-ICF code allows for appropriate modeling of the pulsing schedule. Using an equivalent steady state operation results in underestimating the produced activity, particularly at short times following shutdown. The pulse sequence used in the activation calculations is shown in Fig. 2. The reactor is assumed to be shut down for 5 days every month for routine maintenance and for 40 days every year for extended maintenance. This operational schedule corresponds to a reactor availability of 75%. The activity for the reflector and shield was calculated for the 40 year reactor lifetime while the activity for the SiC INPORT tubes in the blanket was determined for an operating time of 2 years. The coolant activity was calculated separately by modifying the operation schedule to allow for the fact that the coolant spends only half the time exposed to neutrons in the reactor. The coolant residence time in the reactor is assumed to be 10 seconds.

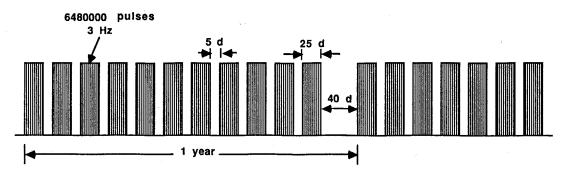


Fig. 2. Pulse Sequence Used in the LIBRA Activation Calculations.

Activity, Biological Hazard Potential (BHP) and Decay Heat in the LIBRA Chamber Structure

The total activity as a function of time after shutdown is given in Fig. 3 for the case when HT-9 is used as structural material. The results are given for the pulse sequence shown in Fig. 2 and for an equivalent steady state operation. Using the steady state operation results in a factor of two lower activity at shutdown with the difference being negligible only after about one month following shutdown. The large difference within a short time following shutdown is due to the fact that the activity is dominated by short lived radionuclides whose activities are sensitive to the operational schedule prior to shutdown due to buildup during the on-time with the subsequent decay between periods of operation. Notice that the average neutron flux used in the equivalent steady state calculation is lower than that during the on-time preceding On the other hand, the long term shutdown. is dominated by long lived activity radionuclides whose activity is determined by the total neutron fluence regardless of the temporal variation of the flux.

The effect of replacing HT-9 by the low activation alloy, modified HT-9, is shown

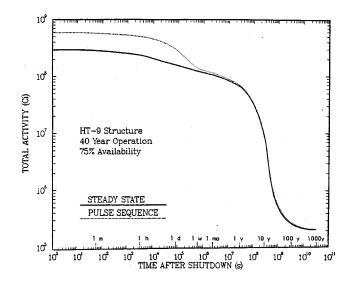


Fig. 3. Effect of Pulse Sequence on Total Activity in LIBRA Chamber.

in Fig. 4. The total activity at shutdown increases by a factor of ~2.5 while the long term activity decreases by a factor of ~25. This results from reducing the amount of Mo activity, while increasing the content of W which contributes to the short term activity. Table 1 compares the activity, biological hazard potential (BHP), and the decay heat at shutdown for the cases with HT-9 and modified HT-9. The modified HT-9 is recommended for the LIBRA reference design since the long term activity is more of a concern due to its impact on waste management.

Figure 5 gives the activity in the blanket, reflector, and shield as a function of time after shutdown. The total activity per unit of thermal power at shutdown is 1.36 Ci/W and drops to 0.16 Ci/W in one week. Almost all of the total activity results from the activation of the reflector structure. The contribution from the activity of the SiC used in the blanket is very small and drops rapidly after shutdown. The results for the BHP and decay heat are given in Fig. 6 and Fig. 7, respectively. The variation with time after shutdown is similar to that for the activity. The BHP value per unit thermal power at shutdown is 151 $\rm km^3/\rm kW$ and the decay heat is 0.63%.

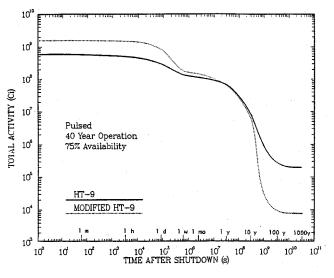


Fig. 4. Effect of Low Activation Structure on Total Activity in LIBRA Chamber.

	Activity (Ci)		BHP (km ³ air)		Decay Heat (MW)	
	HT-9	Mod. HT-9	HT-9	Mod. HT-9	HT-9	Mod. HT-9
Blanket Reflector Shield	2.77 x 10 ⁷ 5.47 x 10 ⁸ 9.06 x 10 ⁶	2.77 x 10 ⁷ 1.536 x 10 ⁹ 9.06 x 10 ⁶	9.35 x 10 ⁵ 8.58 x 10 ⁷ 6.54 x 10 ⁵	9.35 x 10 ⁵ 1.741 x 10 ⁸ 6.54 x 10 ⁵	0.47 3 0.064	0.47 6.774 0.064
Total	5.838 x 10 ⁸	1.573 x 10 ⁹	8.74×10^{7}	1.757×10^{8}	3.534	7.308

Table 1. Effect of Reflector Material on Radioactivity Parameters at Shutdown

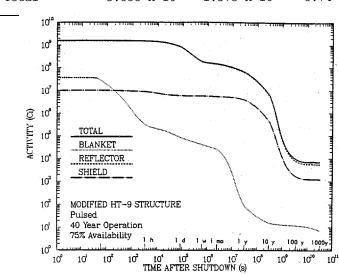


Fig. 5. Activity after Shutdown in Different LIBRA Chamber Regions.

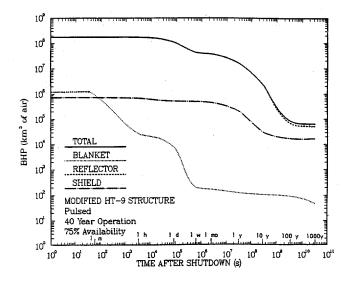


Fig. 6. Biological Hazard Potential in Different LIBRA Chamber Regions.

Waste Disposal Rating (WDR) of LIBRA Chamber Structure

The specific activities calculated for the different radionuclides have been used with the U.S. waste disposal limits (WDL) to evaluate the radwaste of the LIBRA chamber. The 10CFR61 limits [6] (the current U.S. legal

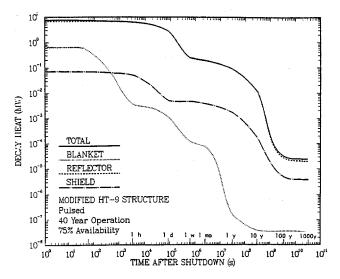


Fig. 7. Decay Heat in Different LIBRA Chamber Regions.

limits) were used. Table 2 lists the calculated WDR values for Class C low level waste (LLW) for the different reactor regions. An operation time of 2 years is used for the blanket while the reflector and shield have an operation time of 40 years. The WDR is defined as $\sum C_i / \text{WDL}_i$, where C_i is the specific activity of the ith nuclide and WDL_i is the waste disposal limit. A WDR value ≤ 1 implies that the radwaste classifies as Class C LLW and qualifies for shallow land burial.

The results are given for both cases with HT-9 and modified HT-9 reflector struc-The non-compacted values are based on ture. averaging over the total volume of the particular region implying that internal voids are to be filled with concrete before disposal. On the other hand, the compacted values correspond to crushing the solid waste before disposal. The WDR values are given also for the case when the reflector and shield are disposed of together. While the WDR values for the blanket and shield are much smaller than unity, the reflector WDR is larger than unity when HT-9 is used implying the need for deep geological Replacing HT-9 by the low activation burial. modified HT-9 results in the reflector being classified as Class C LLW.

 $^{14}\text{C},$ generated from the $^{13}\text{C}(n,\gamma)$ reaction, is the only contributing radionuclide to the WDR for the blanket and shield. On the other hand, about 98% of the WDR for the

_	HI-9 REL		Modified HI-9 Reflector		
	Non-Compacted	Compacted	Non-Compacted	Compacted	
Blanket Reflector Shield Reflector and Shield	6.07 x 10 ⁻⁶ 708 2.73 x 10 ⁻⁴ 68	9.06 x 10^{-4} 789 3.03 x 10^{-4} 75	$\begin{array}{c} 6.07 \times 10^{-6} \\ 0.72 \\ 2.73 \times 10^{-4} \\ 0.07 \end{array}$	9.06 x 10^{-4} 0.8 3.03 x 10^{-4} 0.08	

Table 2.Class C Waste Disposal Rating for LIBRA ChamberHT-9 ReflectorModified HT-9 Reflector

Table 3. Isotopic Contribution to Reflector WDR

	WDR			
Isotope	Mod. HT-9	HT-9		
¹⁴ C ⁵⁹ Ni ⁶³ Ni ⁹⁴ Nb ⁹⁹ Tc	$\begin{array}{c} 0.012 \\ 6.59 \times 10^{-4} \\ 1.17 \times 10^{-3} \\ 0.706 \\ 1.2 \times 10^{-4} \end{array}$	$\begin{array}{c} 0.608 \\ 5.5 \times 10^{-2} \\ 9.03 \times 10^{-2} \\ 706 \\ 0.446 \end{array}$		
Total	0.72	708		

reflector is contributed by $^{94}\rm Nb$ which is produced by the $^{93}\rm Nb(n,\gamma)$ reaction and (n,p), (n,np), (n,d), and (n,t) reactions with the different Mo isotopes. This explains the three order of magnitude reduction in the reflector WDR by replacing HT-9 by modified HT-9. Table 3 gives the contribution of the different radionuclides to the reflector WDR.

Coolant Activity

The activity produced in the Li₁₇Pb83 coolant has been determined. We assumed that the coolant volume in the loop outside the chamber is the same as that in the chamber. The residence time of the coolant in the chamber was taken to be 10 seconds. At shutdown, the major contributor to the activity and BHP is 209 Pb(T_{1/2} = 3.25 h). 203 Pb is the major activity contributor between 6 hours and a week after shutdown. The long term activity is contributed by $^{108\rm m}{\rm Ag},~^{204}{\rm Tl},$ and $^{205}{\rm Pb}.~^{210}{\rm Po},$ which is produced from the Bi impurities, is an alpha emitter and volatile and represents a particular concern in LiPb systems. ²¹⁰Po is the major contributor to the coolant BHP between a week and a year after shutdown. During this period the 210Po BHP values change from 7 x 10^5 to 1.2 x 10^5 km³ of air. This is about two orders of magnitude lower than the BHP value for the tritium produced in the Li₁₇Pb₈₃.

Summary

Activation calculations have been performed for LIBRA with the reactor pulsing and maintenance schedule modeled accurately. Replacing HT-9 by modified HT-9 increases the activity by a factor of 2.5 at shutdown while the long term activity drops by a factor of 25. The modified HT-9 is recommended for the LIBRA reference design since the long term activity is more of a concern due to its impact on waste management. The activity, BHP, and decay heat values at shutdown per unit thermal power are 1.36 Ci/W, 151 km³/kW and 0.63%, respectively. The reflector is classified as Class C low level waste when modified HT-9 is used. Using HT-9 will require deep geological burial for the LIBRA radwaste. The blanket and shield easily qualify for near surface burial. The activity produced in the $Li_{17}Pb_{83}$ coolant has been determined. ²¹⁰Po is the major contributor to the coolant BHP between a week and a year after shutdown. During this period the ²¹⁰Po BHP values change from 7 x 10⁵ to 1.2 x 10⁵ km³ of air.

Acknowledgement

This work was supported by Kernforschungszentrum Karlsruhe and Sandia National Laboratory, Albuquerque. Computer calculations were supported by the National Science Foundation at the San Diego Supercomputer Center.

References

- [1] M. Sawan et al., "Chamber Design for the LIBRA Light Ion Beam Fusion Reactor," Fusion Technology, 15/2, 766 (1989).
- [2] R. O'Dell et al., "User's Manual for ONEDANT: A Code Package for One-Dimensional, Diffusion-Accelerated, Neutral Particle Transport," LA-9184-M, Los Alamos National Laboratory (1982).
- [3] D. Smith et al., "Blanket Comparison and Selection Study - Final Report," ANL/FPP-84-1, Argonne National Laboratory (1984).
- [4] D. Henderson and O. Yasar, "DKR-ICF: A Radioactivity and Dose Rate Calculation Code Package," University of Wisconsin Fusion Technology Institute Report UWFDM-714 (1986).
- [5] M. Gardner and R. Howerton, "ACTL: Evaluated Neutron Activation Cross Section Library Evaluation Techniques and Reaction Index," UCRL-50400, Vol. 18 (1978).
- [6] Nuclear Regulatory Commission, 10CFR Part 61, "Licensing Requirements for Land Disposal of Radioactive Waste," Federal Register FR47, 57446 (1982).